Smoothing the RPM Supply Curve

MIC July 11, 2013 Keri Dorko Joe Bowring



Current Method (IMM)

 The current smoothing method uses the better fit between two functional forms:

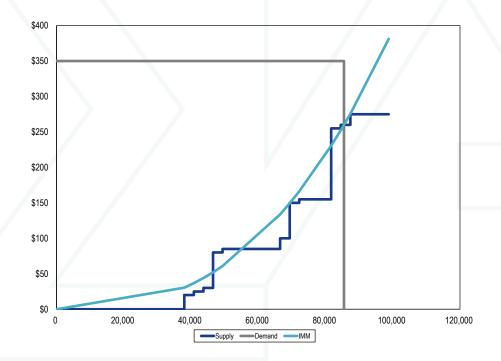
$$y = Ax^B$$

$$y = Ae^{Bx}$$

 Each function is constrained only by forcing the curve through a point of intersection with the demand curve equal to the clearing price.

Current Method: Example

 Note: Data is for example purposes and is not actual auction supply.



Alternative Proposed by Exelon: Polynomial Form

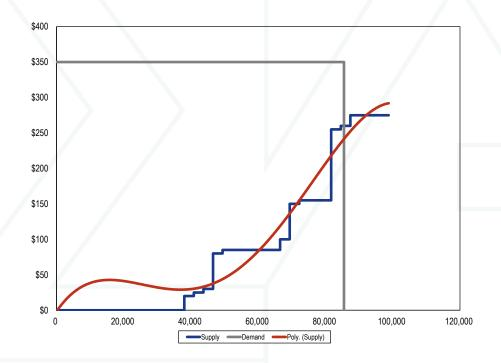
One proposed alternative is to use a polynomial equation of the form:

$$y = a_0 + a_1 x + a_2 x^2 + a_3 x^3 + a_4 x^4 + \cdots$$

- Unless the equation is subject to constraints, it is possible that the best fit line may not intersect the point at which supply equals demand.
- Unless the equation is subject to constraints, the best fit polynomial line may be decreasing at points, which is not desirable.

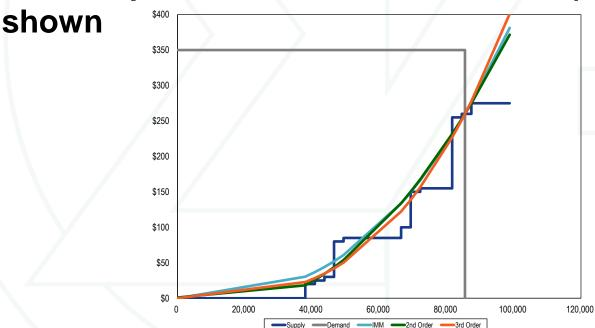
Polynomial Method: Example

 Example of a supply curve and the best-fit 4th order polynomial equation, with no constraints:



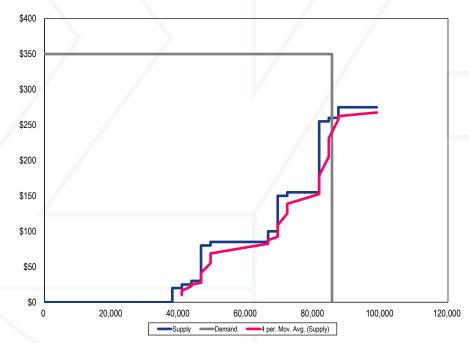
Polynomial Method: Example

- Polynomial equations, with constraints:
 - Must intersect the point at which supply equals demand
 - Must be a non-decreasing function
- For comparison, the current method (IMM) is also



Alternative Proposed by Exelon: Moving Average

 A moving average is unlikely to pass through the point at which supply equals demand because supply is an increasing function.



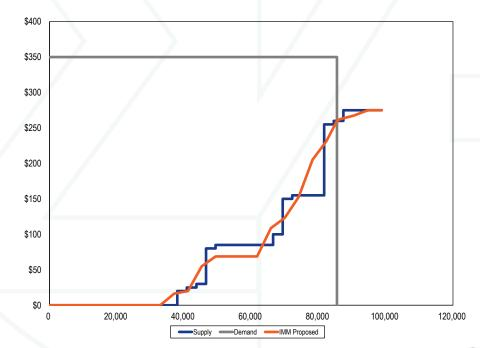
©2013

IMM Proposed Alternative

- Divide the supply curve into distinct segments of equal MW;
- Plot the average price within each segment;

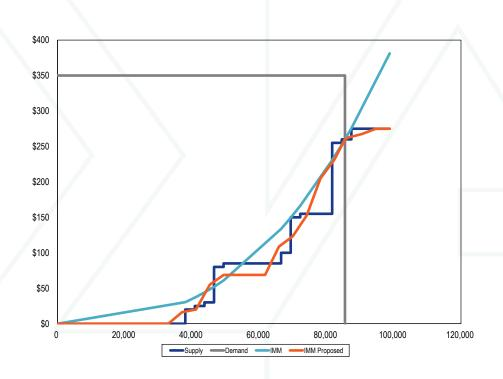
Force the adjusted line through the clearing

point.



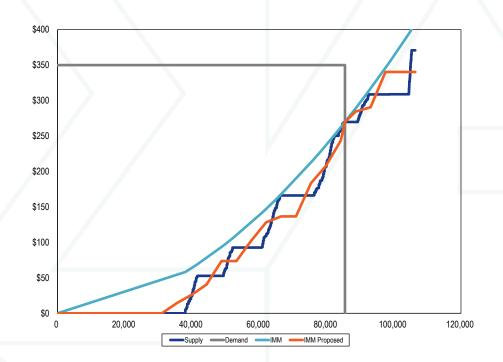
©2013

Comparison of Current Method to the IMM Proposed Alternative Method



Comparison of Current Method to the IMM Proposed Alternative Method

 Note that as the magnitude of jumps in supply decreases, the IMM proposed alternative will more closely track the true offer curve.



Conclusion

- Competitors cannot see the supply curve in a competitive market.
- There have been no good reasons advanced to provide substantially more detailed supply curve data.
- There is a tradeoff between providing more detailed supply curve data and the probability of decreasing competition.
- It is appropriate to err on the conservative side when providing supply curve data.
- Both the current method and the IMM proposed alternative are appropriately conservative for RTO.
- Current method should be retained for smaller LDAs. (No curve for less than four suppliers.)

Monitoring Analytics, LLC 2621 Van Buren Avenue Suite 160 Eagleville, PA 19403

(610) 271-8050

MA@monitoringanalytics.com

www.MonitoringAnalytics.com

