

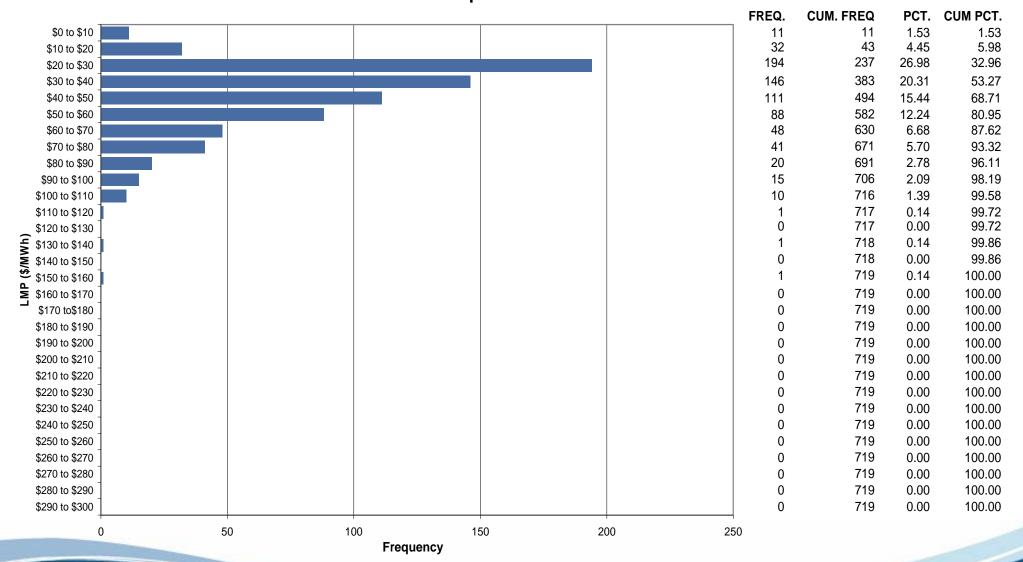
ComEd Control Zone Market Monitoring Report for April 2006

Market Monitoring Unit March 2006

www.pjm.com ©2006 PJM

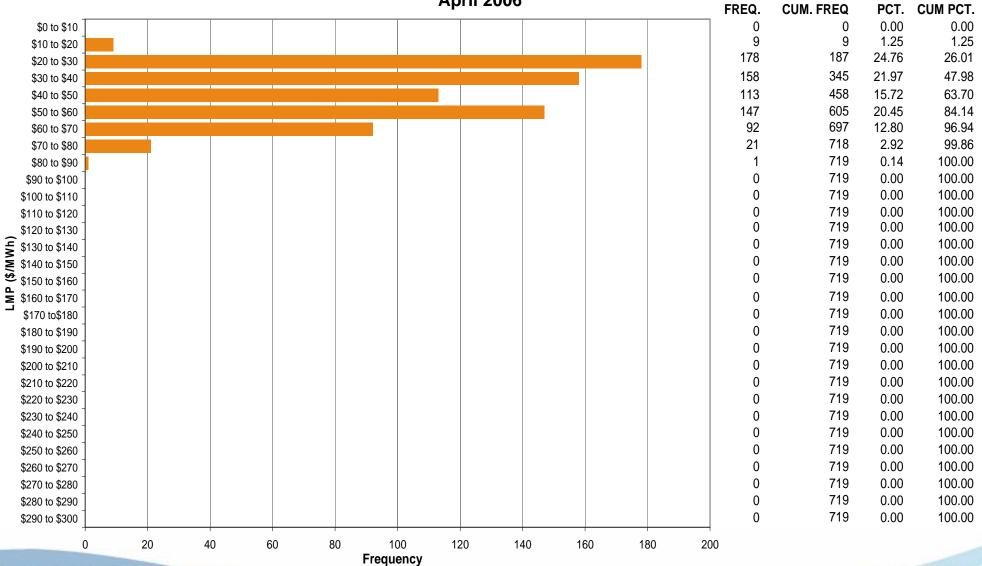


Frequency distribution by hours of ComEd real-time LMP April 2006



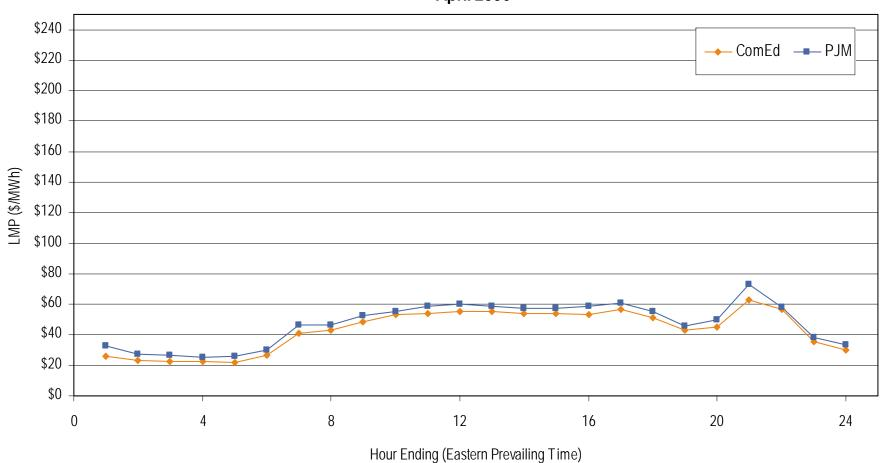


Frequency distribution by hours of ComEd day-ahead LMP April 2006



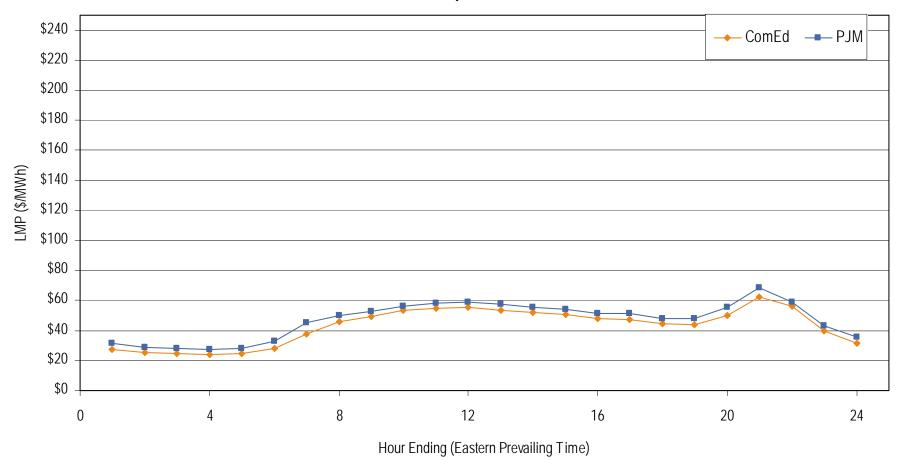


Average hourly real-time LMP April 2006



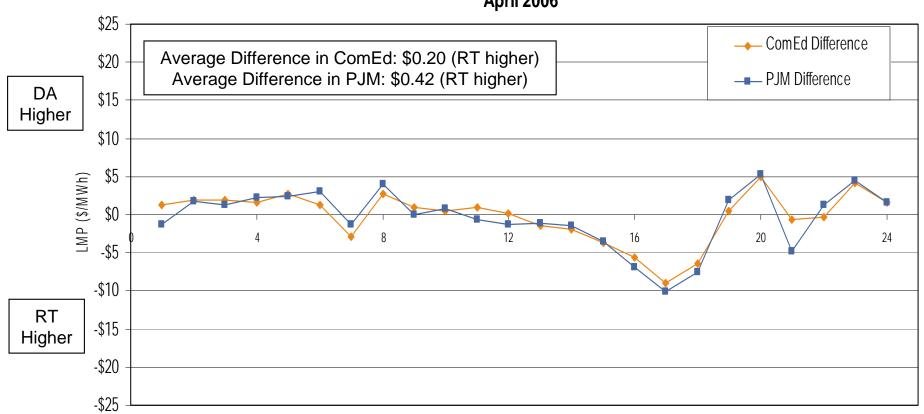


Average hourly day-ahead LMP April 2006



Day-ahead vs. Real-time LMP Differentials

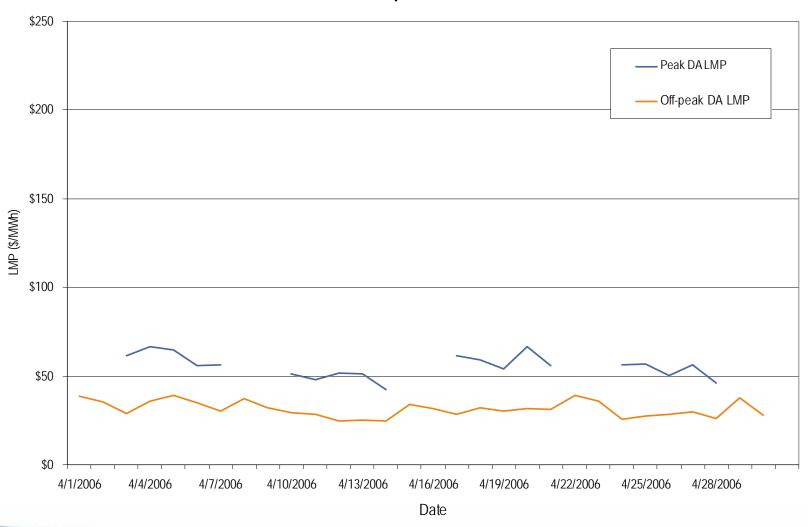
Average hourly difference of day-ahead and real-time LMPs April 2006



Hour Ending (Eastern Prevailing Time)

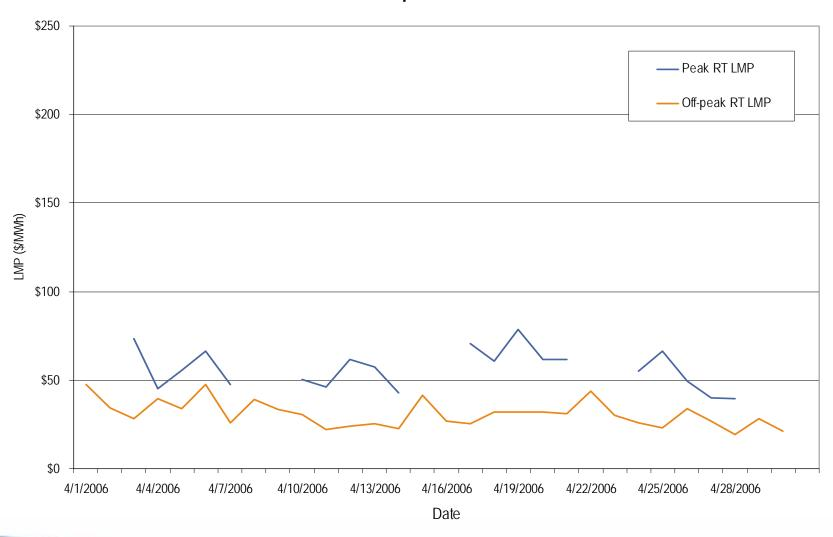


ComEd day-ahead peak and off-peak average daily LMP April 2006



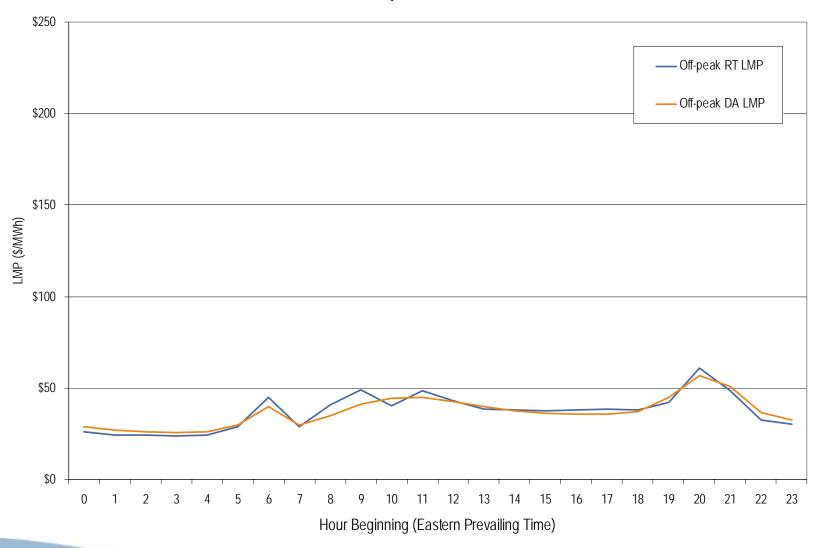


ComEd real-time peak and off-peak average daily LMP April 2006



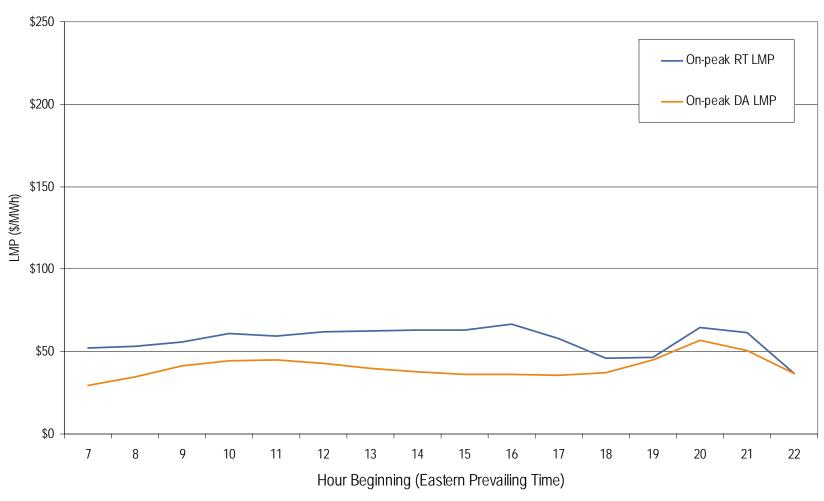
ComEd Off-peak Average LMP

ComEd real-time and day-ahead hourly average off-peak LMP April 2006



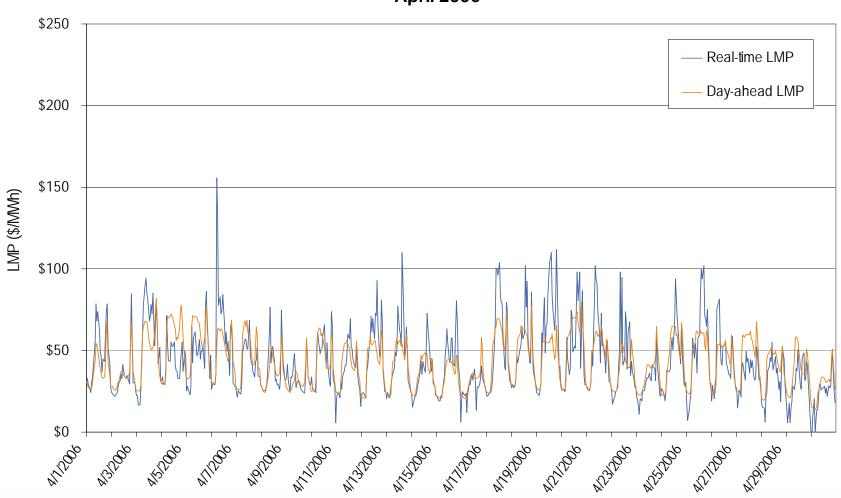
ComEd On-peak Average LMP

ComEd real-time and day-ahead hourly average on-peak LMP April 2006



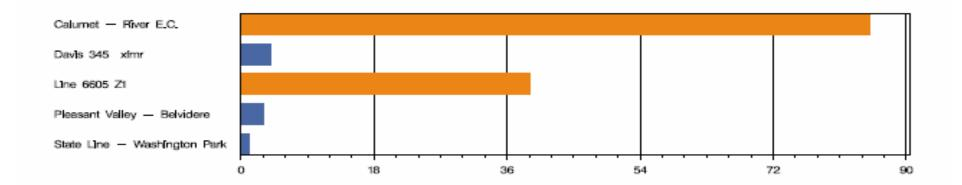


ComEd real-time and day-ahead hourly zonal LMP April 2006





COMED Congestion Event Hours by Facility April 2006



Market DA RT



Offer Capping for April 2006:

- There were 8 event hours of Real-Time congestion in ComEd in April.
 - There were 48 offer capped unit hours in Real-Time.
- There were 124 event hours of Day-Ahead congestion in ComEd in April.
 - There was no offer capping in Day-Ahead.





There were no TLRs called for the ComEd Control Area in April.

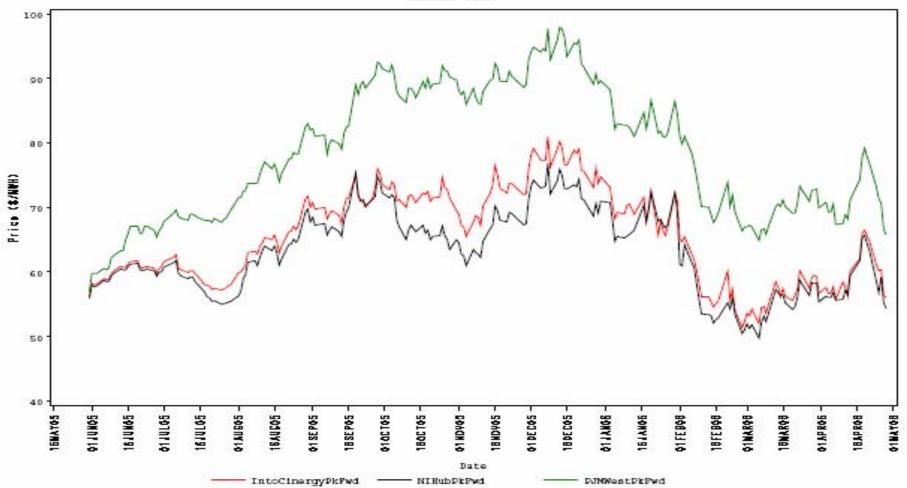


- Forward prices for the <u>May 2006</u> contract showed varying spreads during April.
 - Spreads reflect traders' expectations about future prices.
 - The maximum NIHub-CINergy spread was \$2.25 per MWh during April.
 - The minimum NIHub-CINergy spread was -\$1.05 per MWh during April.
 - The average NIHub-CINergy spread was \$0.73 per MWh during April.
 - The NIHub-CINergy spread was \$1.30 per MWh on the final trading day for the May 2006 contract.



Cinergy, NIHub and PJM West Forward Prices







- Forward prices for the <u>June 2006</u> contract showed varying spreads during April.
 - Spreads reflect traders' expectations about future prices.
 - The maximum NIHub-CINergy spread was \$0.30 per MWh during April.
 - The minimum NIHub-CINergy spread was -\$3.45 per MWh during April.
 - The average NIHub-CINergy spread was -\$2.16 per MWh during March.
 - The NIHub-CINergy spread was -\$1.60 per MWh on the final trading day of April for the June 2006 contract.



Cinergy, NIHub and PJM West Forward Prices

contract-May 06

